


Let's continue with the rest of the figures (use "K" for the kings, "Q" for the queens, etc.).

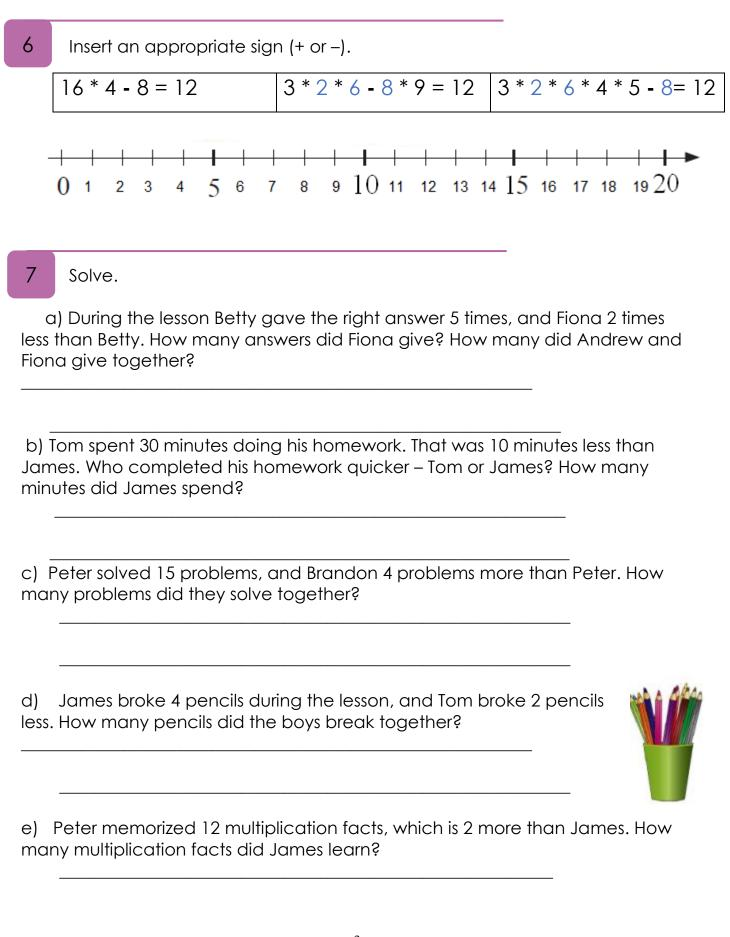
Piece	King	Queen	Rook	Bishop	Knight	Pawn
Number	1	1	2	2	2	8
Symbols	ନ୍ଦ୍ର କ୍ରି	₩ ₩	ï	<u></u>	\$] \$	<u>^</u>

	White	Black
King	el	e8
Queen	dl	d8
Rook	al	a8
Rook	h1	h8
Bishop	cl	с8
Bishop	f1	f8
Knight	b1	b8
Knight	gl	g8



5

Roman numerals. C Ι V Х L D Μ 1 10 5 50 100 500 1000 Write these numbers in Roman numerals: 4.61 = 2. 40 = 3. 92**=** 1.15= Add and subtract Roman numerals: X∨|| - ||| = X + ||| =  $LXX + \parallel =$ LIV - II = XXIX - IX = $\vee ||| + \vee || =$ LXX - X =XV + V =XXII - I =



Calculate according to the example.

1   1   4   +   7   2   1	27 +3	3 8 + 2	4 5 + 5 -	2 6 + 6 +	49	3333
15	15	73	32	20	74	
<u>- 5</u>	<u>- 12</u>	<u>+ 7</u>	<u>+ 8</u>	<u>- 5</u>	<u>+ 6</u>	
64	75	20	18	73	29	
<u>+ 6</u>	<u>- 5</u>	- 1	<u>- 8</u>	<u>+ 7</u>	<u>+ 1</u>	
50 <u>+ 8</u>	65 + 5	23 <u>+ 7</u>	89 - <u>9</u>	43 <u>- 3</u>	44 <u>- 14</u>	

9

X =

X =

Check:

8

Solve for X.



X + 4 = 20

X – 8 = 72

X =

X =

Check:

X =

X =

Check:

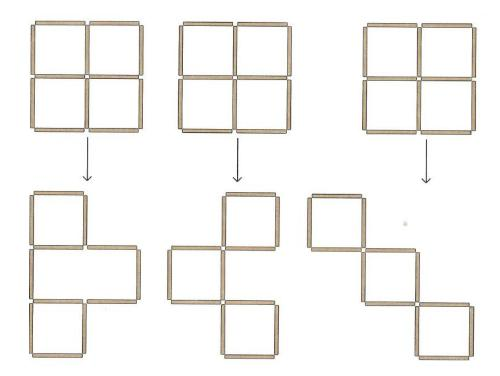
16 + X = 39 32 + X = 48X=

X=

Check:



10 We made a square out of sticks. Show which sticks we have to move to make the new figure at the bottom. Try this with real sticks or matches.



11

Cut out the squares below and cut them into tangram pieces as shown. Using parts of the square make the pictures below (a knight) and glue them to the piece of construction paper.

